STREET TREE SET

PROJECT: BRIDGEFIELD-STAGE 8

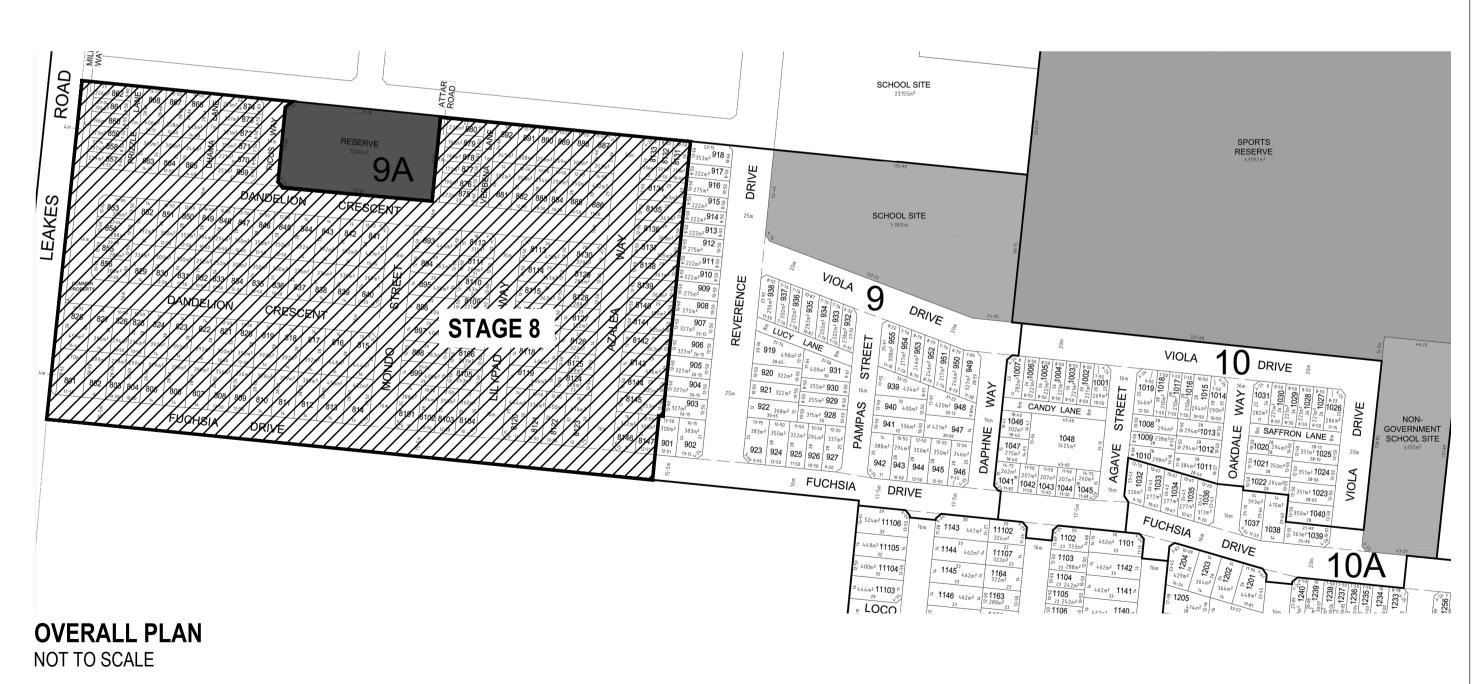
CLIENT: GOLDFIELDS

ISSUE:

DRAWING SCHEDULE:

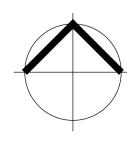
DRAWING NO.	DRAWING TITLE	ISSUE
SST00	COVER PAGE	I
SST01	STREET TREE PLAN 01	I
SST02	STREET TREE PLAN 02	1
SST03	LANDSCAPE DETAILS 01	1
SST04	LANDSCAPE DETAILS 02	1

CITY OF MELTON
ENGINEERING PLANS
(LANDSCAPE)
APPROVED
10 Sep 2020
CITY DESIGN DATE



APPROVED:	DRAWING NOTES:		PROJECT:	DRAWING TITLE:	
	ISSUE DATE DESCRIPTION	INITIALS	BRIDGEFIELD-STAGE 8	COVER PAGE	
	F 12.05.20 UPDATED ELECTRICAL	MS	DRAWING NO.:	ISSUE:	
DATE:	G 23.06.20 FOR APPROVAL	NL	SST00		
	H 21.07.20 FOR APPROVAL	NL	SCALE:	DRAWN BY:	CHECKED BY:
	I 08.09.20 FOR APPROVAL 3	MS	NTS	DF	MS

CLIENT:
GOLDFIELDS
BUILDING 5, 658 CHURCH ST
RICHMOND VIC 3121



NORTH

FLOW DESIGN STUDIO 112 CHESTNUT STREET CREMORNE VIC 3121 AUSTRALIA

P: (03) 9425 9395

www.flowdesignstudio.com.au







GRASS SEEDING APPROX. 4,190 m² AS PER NATURE STRIP GRASSING MIX - REFER TO BELOW NOTES



INSTANT TURF APPROX.3,908 m²



GARDEN BED WITH LOW NATIVE GRASSES: APPROX 125 m² -REFER TO PLANTING SCHEDULE



STAGE BOUNDARY



TIMBER BOLLARDS APPROX. 51 IN TOTAL - REFER TO COUNCIL DETAIL ON SST04



DRYSTONE WALL TO BE RETAINED 436.00 M REFER DETAILS AND NOTES



RECONSTRUCT 2M AT ALL WALL ENDS AND OPENINGS REFER DETAILS AND NOTES

□ → □ PASSIVE TREE IRRIGATION SYSTEM TOTAL: 172

NOTES:

1. NATURE STRIP GRASSING MIX SHALL BE: KIKUYU 70% 15%

RYE TALL FESCUE 15%

2. TREES SHALL NOT BE PLANTED LESS THAN THE FOLLOWING DISTANCES FROM EXISTING ELEMENTS UNLESS OTHERWISE STATED IN THE DOCUMENTATION:

1.25M FOOTPATHS: DRIVEWAYS AND CROSSOVERS: 3.0M 2.0M STORMWATER AND SEWERAGE PITS: SERVICE CROSSINGS: 2.0M 10.0M INTERSECTIONS: 0.9M KERB AND CHANNEL: 2.5M STREET LIGHTS: 3.0M FIRE PLUGS ADJOINING PROPERTIES AND (SMALL TREE ONLY) COUNCIL BUILDINGS

3.0M 5.0M LV CONNECTIONS (red colour)

HV CONNECTIONS (blue colour) CONDUITS (orange colour)

TREE LOCATIONS ARE TO BE CONFIRMED ON SITE BY COUNCIL PRIOR TO EXCAVATION AND INSTALLATION

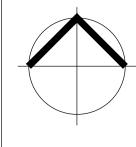
> CITY OF MELTON ENGINEERING PLANS (LANDSCAPE)
> APPROVED 10 Sep 2020 CITY DESIGN

PLANT_SCHEDULE

TREES	CODE	BOTANICAL NAME	COMMON NAME	SIZE	<u>QTY</u>
E . Section of the se	COR mac	Corymbia maculata	Spotted Gum	45L	133
	FRA pen	Fraxinus pennsylvanica 'Cimmzam'	Cimmaron Ash	45L	69
	LOM tan	Lomandra longifolia 'Tanika'	Spiny Mat Rush	Tubestock	246

APPROVED:	DRAWING NOTES:		PROJECT:	DRAWING TITLE:
	ISSUE DATE DESCRIPTION	INITIALS	BRIDGEFIELD-STAGE 8	STREET TREE PLAN 01
	F 12.05.20 UPDATED ELECTRICAL	MS	DRAWING NO.:	ISSUE:
DATE:	G 23.06.20 FOR APPROVAL	NL	SST01	<u> </u>
	H 21.07.20 FOR APPROVAL	NL	SCALE:	DRAWN BY: CHECKED B
	I 08.09.20 FOR APPROVAL 3	MS	1:500@A1	DF MS

GOLDFIELDS BUILDING 5, 658 CHURCH ST RICHMOND VIC 3121



NORTH

FLOW DESIGN STUDIO 112 CHESTNUT STREET CREMORNE VIC 3121 AUSTRALIA

P: (03) 9425 9395

www.flowdesignstudio.com.au





LEGEND

GRASS SEEDING
APPROX. 4,190 m²
AS PER NATURE STRIP GRAS

AS PER NATURE STRIP GRASSING MIX
- REFER TO BELOW NOTES

INSTANT TURF
APPROX.3,908 m²

GARDEN BED WITH LOW NATIVE GRASSES: APPROX 125 m²
-REFER TO PLANTING SCHEDULE

STAGE BOUNDARY

TIMBER BOLLARDS
APPROX. 51 IN TOTAL

- REFER TO COUNCIL DETAIL ON SST04

DRYSTONE WALL TO BE RETAINED 436.00 M REFER DETAILS AND NOTES

RECONSTRUCT 2M AT ALL WALL ENDS AND OPENINGS
REFER DETAILS AND NOTES

□ • □ PASSIVE TREE IRRIGATION SYSTEM TOTAL: 172

NOTES:

NATURE STRIP GRASSING MIX SHALL BE:

KIKUYU 70% RYE 15% TALL FESCUE 15%

2. TREES SHALL NOT BE PLANTED LESS THAN THE FOLLOWING DISTANCES FROM EXISTING ELEMENTS UNLESS OTHERWISE STATED IN THE DOCUMENTATION:

FOOTPATHS: 1.25M DRIVEWAYS AND CROSSOVERS: 3.0M 2.0M STORMWATER AND SEWERAGE PITS: SERVICE CROSSINGS: 2.0M INTERSECTIONS: 10.0M KERB AND CHANNEL: 0.9MSTREET LIGHTS: 2.5M FIRE PLUGS 3.0M ADJOINING PROPERTIES AND 5.0M COUNCIL BUILDINGS (SMALL TREE ONLY)

LV CONNECTIONS (red colour) 3.0M

HV CONNECTIONS (red colour) 3.0M

CONDUITS (blue colour) 5.0M

(orange colour)

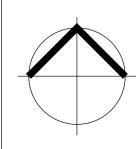
3. TREE LOCATIONS ARE TO BE CONFIRMED ON SITE BY COUNCIL PRIOR TO EXCAVATION AND INSTALLATION

CITY OF MELTON
ENGINEERING PLANS
(LANDSCAPE)
APPROVED
10 Sep 2020
CITY DESIGN DATE

PLANT_SCH	IEDULE	REFER PLAN SST01 FOR PLANT SIZES	S AND NUMBERS		
TREES	CODE	BOTANICAL NAME	COMMON NAME	SIZE	QTY
Construction of the constr	COR mac	Corymbia maculata	Spotted Gum	45L	133
	FRA pen	Fraxinus pennsylvanica 'Cimmzam'	Cimmaron Ash	45L	69
	LOM tan	Lomandra longifolia 'Tanika'	Spiny Mat Rush	Tubestock	246

APPROVED:	DRA	AWING NO	OTES:		PROJECT:	DRAWING TITLE:		
	ISSUE	DATE	DESCRIPTION	INITIALS	BRIDGEFIELD-STAGE 8	STREET TREE PLAN 02		G
	F	12.05.20	UPDATED ELECTRICAL	MS	DRAWING NO.:	ISSUE:		B
DATE:	G	23.06.20	FOR APPROVAL	NL	SST02	I		R
	Н	21.07.20	FOR APPROVAL	NL	SCALE:	DRAWN BY:	CHECKED BY:	
		08.09.20	FOR APPROVAL 3	MS	1:500@A1	DF	MS	

CLIENT:
GOLDFIELDS
BUILDING 5, 658 CHURCH ST
RICHMOND VIC 3121

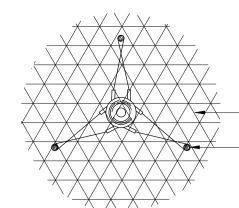


FLOW DESIGN STUDIO
112 CHESTNUT STREET
CREMORNE VIC 3121
AUSTRALIA

P: (03) 9425 9395

NORTH www.flowdesignstudio.com.au





MULCH PROTECTION RING TO EACH ENTRY SPECIMEN

TREE TO BE SECURED TO EACH STAKE WITH 3X NO. 50MM WIDE HESSIAN OR NYLON TIES WRAPPED AROUND THE TRUNK AND SECURED BACK TO STAKE WITH STAPLES OR NAILS ALLOWING SOME TRUNK MOVEMENT

TO PROMOTE LATERAL ROOT GROWTH THE PLANTING HOLE SHOULD BE NO LESS THAN 2 TIMES THE DIAMETER OF THE ROOT BALL

NOTES:

- TREES SHALL BE SELF SUPPORTING
- TREES SHALL BE OF GOOD HEALTH AND VIGOR
- ENSURE ALL LABELS WIRES, TWINE AND OTHER BINDING MATERIALS ARE REMOVED FROM PLANTING MATERIAL, INCLUDING ROOT BALLS PRIOR TO BACKFILLING
- WATER IMMEDIATELY FOLLOWING PLANTING, SAUCER
 TO BE SILLED TIMES.
- TO BE FILLED TWICE
 SITE TO BE LEFT CLEAN AND TIDY ON COMPLETION OF PLANTING, REMOVE WEEDS AND BUILDING SPOIL FROM
- TREE PLANTING ZONEFOR TREES BETWEEN:
- 1.5M-2.5M HIGH SUPPLY STAKES AT 1.8M HEIGHT,
- 2.5M-3.0M HIGH SUPPLY STAKES AT 2.1M HEIGHT,
- ABOVE 3.5M HIGH SUPPLY STAKES AT 2.4M HEIGHT
 ANY VARIATIONS TO THIS DETAIL TO BE SUBMITTED FOR
- APPROVAL PRIOR TO ANY PLANTING
 MULCH SURROUND TO TREES IN GRASS AREA TO FINISH

50MM WIDE NYLON OR HESSIAN TIES FIXED AT STAKE, PLACED 300MM SPACING, NO GREATER THAN ½ TREE HEIGHT. TIES ARE TO BE LOOSE FIT AND ALLOW FOR SAFE MOVEMENT OF TREE CANOPY

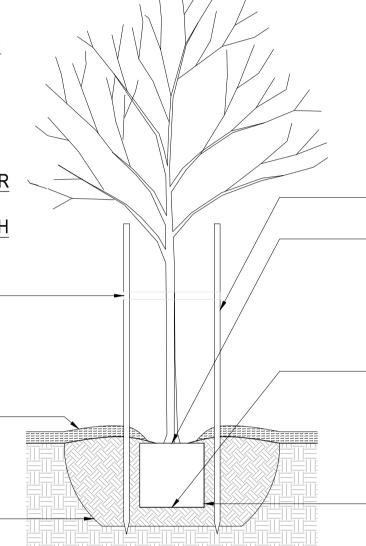
WITH NEAT SPADE CUT EDGE

MULCH AS SPECIFIED TO A MIN. DEPTH OF 150MM FROM EDGE OF THE ROOT BALL TO THE EDGE OF THE PLANTING PIT. KEEP MULCH AWAY FROM STEM AND DO NOT COVER ROOTBALL

BREAK UP SIDES AND BASE OF EXCAVATION TO 100MM

B INSTANT TURF DETAIL

003 / 1:20@A1



TREE PLANTING DETAIL

003 1:50@A1

KIKUYU INSTANT TURF

50MM SANDY LOAM SOIL

200MM DEEP CULTIVATED

EXISTING SUBGRADE MATERIAL

EXISTING SUBGRADE

-TESTED & IMPROVED AS PER SPEC

TREE STAKES TO BE SET VERTICALLY AND CLEAR OF ROOT BALL

TOP OF ROOTBALL IS FLUSH WITH FINISHED LEVEL OF SITE SOIL FORM A WATERING BASIN AROUND THE BASE OF THE PLANT ENSURING NO BUILD UP OF SOIL OR MULCH AROUND THE BASE OF THE TRUNK

PLACE PLANT IN CENTRE OF HOLE AT GROUND LEVEL
WITH ROOT BALL RESTING ON THE BASE OF THE HOLE
BACKFILL HOLE WITH APPROVED SITE SOIL.
ROOTBALL TO BE PROPERLY PREPARED PRIOR TO PLANTING.
ENSURE NO ROOTS ARE PROTRUDING ABOVE THE FINISHED SURFACE

EXCAVATE PLANTING HOLE WITH SLOPING SIDES

2xTIMES THE DIAMETER OF THE ROOT BALL.

DEPTH OF PLANTING HOLE TO BE ONLY SLIGHTLY

BELOW THE DEPTH OF THE ROOT BALL.

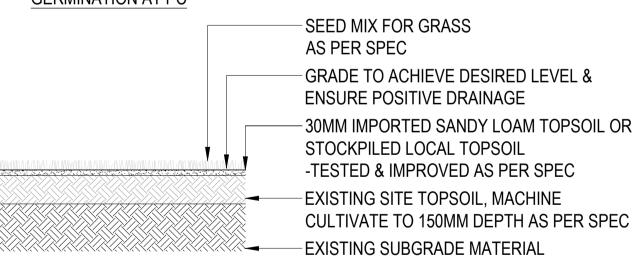
BREAK UP SIDES AND BASE OF EXCAVATION TO 100MM.

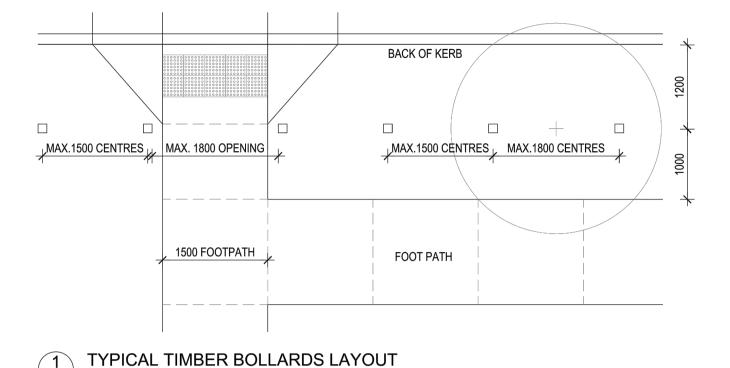
TOP OF ROOT BALL IS FLUSH WITH FINISHED LEVEL OF PLANTING HOLE

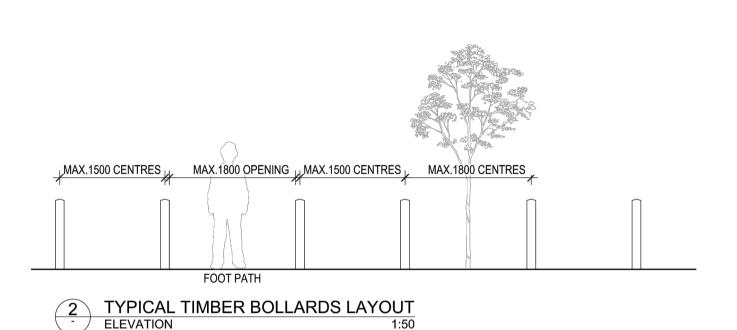
NOTES:

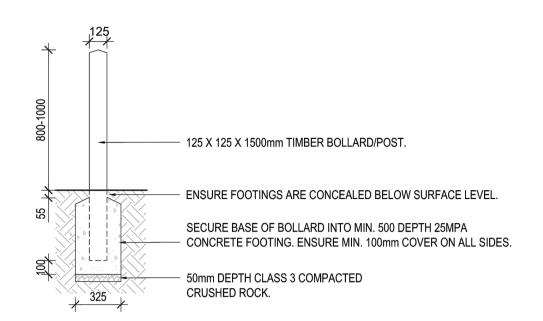
- TOPSOIL SHOULD BE FREE OF ROCK AND WEEDS
- NATURE STRIPS SHOULD BE AT 80% COVERAGE AND GERMINATION AT PC

C GRASS SEEDING DETAIL 003 1:20@A1





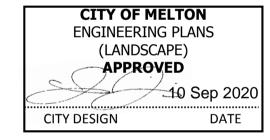





3 TYPICAL TIMBER BOLLARD

NOTE

- WHERE POSSIBLE, BOLLARDS ARE TO BE AVOIDED IN SHARED PATHS. REFER TO AUSTROADS TERMINAL TREATMENTS FOR EXCLUDING VEHICLES FOR FURTHER INFORMATION.
 BOLLARD/POST FRANGIBILITY IS REQUIRED WHERE A BOLLARD/POST EXCEEDS 125mm IN WIDTH, IS ADJACENT A ROAD OR AS SPECIFIED BY THE RELEVANT AUTHORITY.
- SPACING OF BOLLARDS SHOULD BE NO GREATER THAN 1.5M CENTRES.
 RECYCLED PLASTICS BOLLARDS ARE PREFERRED FOR ENVIRONMENTAL BENEFITS. TIMBER BOLLARDS
- SHOULD ONLY BE USED AS APPROVED BY COUNCIL.
 SUITABLE TIMBER:
 - AFCS/FSC AUSTRALIAN HARDWOOD TIMBER RECLAIMED AUSTRALIAN HARDWOOD TIMBER.
- TIMBER POSTS TO BE DRESSED. TIMBER MUST BE FREE FROM SPLITS AND OBVIOUS SPLINTERS.
- EXTEND POST TO MIN. DEPTH OF 300mm INTO CONCRETE FOOTING, DEPENDING ON PRODUCT AND FIXING TYPE. ENSURE FOOTINGS ARE CONCEALED BELOW SURFACE LEVEL.
- LAYOUT ON SLOPES SUBJECT TO COUNCIL APPROVAL





D TYPICAL FORM OF LOCAL DRYSTONE WALLS

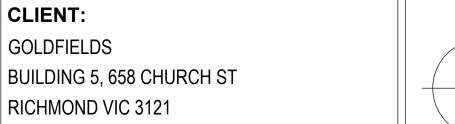
DRYSTONE WALL NOTES:

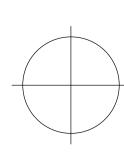
- Length of wall to be conserved/reconstructed comply with length stipulated in drystone wall management plan and these plans and should be repaired and reconstructed to the same height, width and style as the original wall.
- Typical dimensions of wall to be, 1.0m Wide at base and 0.75 to 1.0m High.
- Before wall construction commences a 5m sample of wall is to be prepared for inspection and approval by Heritage planner.
- Suitably qualified and accredited drystone waller to prepare: Drystone wall and approved by Council prior to engagement.
- Concrete, mortar and mud must not be used in dry stone walls.
- All rock to be source from on site stockpiles typically within future school site, any additional rock required to be sourced from Rockbank.

DRYSTONE WALL OFFSETS GUIDE:

- Footpaths should be a minimum of 0.5m from dry stone walls.
- Areas between footpaths and drystone walls should be laid with free draining gravel or stone
- Planting within 1m of dry stone walls should be low grasses or groundcovers less than 200mm high, not garden beds.
- No mulch or tan bark should be used at the base of dry stone walls.
- Trees should not be planted closer than 1m and should have a mature canopy height of at least 2m. "

APPROVED:	DRAWING NOTES:		PROJECT:	DRAWING TITLE:	
	ISSUE DATE DESCRIPTION	INITIALS	BRIDGEFIELD-STAGE 8	LANDSCAPE DETAILS	01
	F 12.05.20 UPDATED ELECTRICAL	MS	DRAWING NO.:	ISSUE:	
DATE:	G 23.06.20 FOR APPROVAL	NL	SST03		
	H 21.07.20 FOR APPROVAL	NL	SCALE:	DRAWN BY:	CHECKED BY
	I 08.09.20 FOR APPROVAL 3	MS	VARIES	DF	MS





NORTH

FLOW DESIGN STUDIO
112 CHESTNUT STREET
CREMORNE VIC 3121
AUSTRALIA

P: (03) 9425 9395

www.flowdesignstudio.com.au



